Comfort Control² System[™]







500 Series Thermostat

Featuring Serial Communication (-)HC-TST501CMMS

Table of Contents

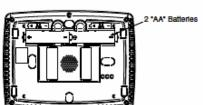
Installation 4
Battery Location
Wiring Requirements
Quick Installation Steps
Installing Thermostat
Initial Power Up 6
Thermostat Setup 8
Set Current Time and Day
Choose the System Setting
Energy Saving Factory Program
Set Up Thermostat Options
Using the Thermostat15
Advanced Installer Configuration Menu/Service Information
Entering and Navigating the Advanced Installer Configuration Menu/Service Information
Equipment User Menus
Thermostat User Menus
Furnace User Menus
Air Handler User Menus
Heat Pump User Menus
Air Conditioner User Menus

Installation

This document provides information for installation of the touchscreen thermostat only. Installation instructions of the furnace or air handler and outdoor AC condensing unit or heat pump are provided with each of these devices.

This thermostat is designed exclusively for this Comfort Control² System[™] equipment ONLY.

Battery Location



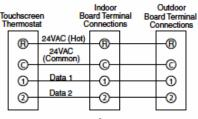
2 "AA" alkaline batteries are included in the thermostat to keep time during a power outage. They are also required for armchair programming.

If "LOW BATTERY" is displayed in the scrolling area, the batteries are low and should be replaced with fresh batteries. For best results use premium brand alkaline batteries, such as Duracell® or Energizer®.

To replace batteries, set thermostat **SYSTEM** touch key to Off, remove thermostat from wall by grasping the top and bottom of the thermostat and pulling straight away from the wall. The base will remain on the wall. Install the batteries in the rear along the top of the thermostat. Reposition the thermostat over the base plate and gently snap into place.

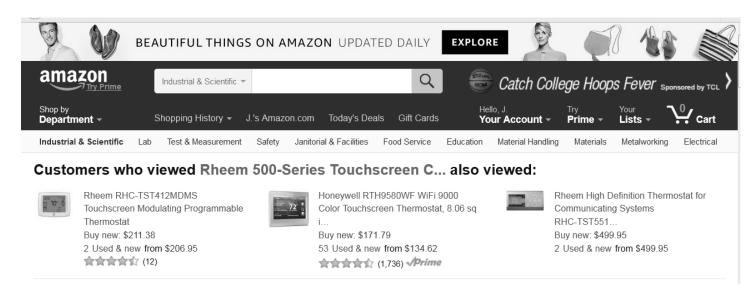
Wiring Requirements

Each communicating device in the system has a four wire connection labelled (R, C, 1, 2). Each R, C, 1, and 2 terminals must be wired consistently.



~4~

[Amazon.com - March 9, 2016]



Tools & Home Improvement > Building Supplies > HVAC > Thermostats & Accessories > Accessories





Roll over image to zoom in

by Rheen

Rheem 500-Series Touchscreen Communicating Programmable Thermostat

Be the first to review this item

Price: \$357.70 + \$4.49 shipping

In stock.

Estimated Delivery Date: March 16 - 21 when you choose Expedited Shipping at checkout.

Ships from and sold by ComfortGurus.

3 new from \$357.70

Specifications for this item

Brand Name	Rheem
Part Number	RHC-TST501CMMS
UNSPSC Code	41112209

See more product details

